

NORTH CASCADES INSTITUTE YOUTH LEADERSHIP ADVENTURES



Photo by Benjamin Drummond / iLCP

Welcome to a summer of adventure!

Welcome to the North Cascades

Dear Youth Leadership Adventures Participant and Family,





Congratulations on being accepted into the **2022 Youth Leadership Adventures** program! Youth Leadership Adventures has been leading trips in the North Cascades since 2006, and we are thrilled to work with you this summer.

We are excited to welcome you not only to the North Cascades, but also to our Environmental Learning Center to start out your trip. All students will come together at the Environmental Learning Center on the first day to meet each other, meet their instructors, and get oriented to their trip. Once we have geared up, we will head to a local campsite to have dinner and to test out our tents and sleeping bags for the night. The next morning, students will be shuttled to their trailhead to begin their backpacking or canoe-camping adventure. All courses will take place in North Cascades National Park.

This **Welcome Packet** includes much of the information that will prepare you for your course. Please familiarize yourself with the information in this packet and fill out

and **return the required paperwork by the deadline for your specific session listed in a table on page five**. If you have any questions or concerns, please contact us. Get ready to join a community of awesome students who have explored the North Cascades with Youth Leadership Adventures!

Sincerely,



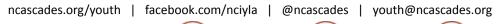
Mia Munoz Asst. Leadership Coordinator (360) 826-0913



Neal Smeltzer Youth Leadership Coordinator



Elle Gasperini Youth Leadership Manager











Where is the North Cascades Environmental

Learning Center?

From west of the Cascades:

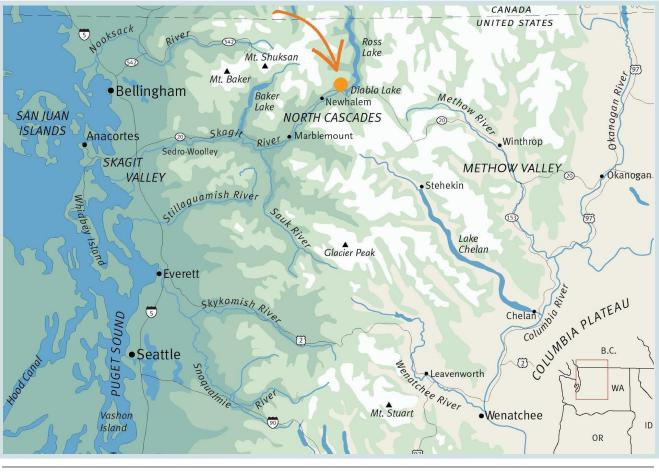
Take Interstate 5 to exit 230, North Cascades Highway/State Route 20 East. Drive 65 miles to Diablo Dam Road, milepost 127.5. Turn left, drive over Diablo Dam, turn right and park at the end of the road in the lot.

Estimated time from Seattle: 3 hrs, Bellingham: 2 hrs, Sedro-Woolley: 1.5 hrs.

From east of the Cascades:

Take North Cascades Highway/State Route 20 West. Drive 35 miles west from Washington Pass to Diablo Dam Road, milepost 127.5. Drive over Diablo Dam, turn right and park at the end of the road in the lot.

Estimated time from Winthrop: 1.5 hrs.



ncascades.org/youth | facebook.com/nciyla | @ncascades | youth@ncascades.org



What's Inside this Welcome Packet?

Preparing for Youth Leadership Adventures

Required Forms Calendar of Events

General Program Information

Emergency Contact Information Health, Safety, and Risk Management General Itinerary Meals

Packing for Youth Leadership Adventures

Packing Information Packing List

ncascades.org/youth | facebook.com/nciyla | @ncascades | youth@ncascades.org

Δ









Preparing for Youth Leadership Adventures

Required Forms Checklist - Must be returned!

- ___ Participant Info & Release Form
- ____ Travel Form
- ____ Statement of Commitment & Payment Form

To complete your enrollment in the program, these forms must be <u>completed and returned</u> to us by the Paperwork Deadline in the table below. You are not fully enrolled until your completed forms and tuition fees have been received. Return your forms to us in one of the following ways:

Scan/Email	Mail	Fax
youth@ncascades.org	North Cascades Institute	360-856-1943
	Attn: YLA	
	810 State Route 20	
	Sedro-Woolley, WA 98282-1263	

Table of Acceptance and Paperwork Deadlines by Session

Session Date	Acceptance Deadline	Paperwork Deadline	
Session 1 - July 5 th - July 13 th	May 13 th , 2022	June 13 th , 2022	
Session 2 - July 26 th - August 3 rd	May 23 rd , 2022 June 23 rd , 202		
Session 3 -August 16 th - August 24 th	June 3 rd , 2022	July 1 st , 2022	

Participant Information and Release Form

This is standard procedure for any field-based outdoor program. Please read the entire form thoroughly and let us know if you have any concerns or questions about the program or this form. Our staff and instructors will review these forms before the trip begins. Please see the **Health, Safety, and Risk Management** section for more details.

Travel Form

Please fill out the attached **Travel Form** to reserve your spot on the free NCI shuttle. Information on shuttle stop locations and times can be found on the attached **Shuttle Schedule**. Transportation is provided for all Youth Leadership Adventures trips from designated locations. If you have difficulty arranging a ride to your pickup location, please contact us.







Statement of Commitment & Payment Form (if applicable)

Your **non-refundable acceptance fee** is due with your acceptance of your spot on your trip by the acceptance deadline listed in the table above. Acceptance fees are \$25. Your full balance due must **be paid by the Paperwork Deadline for your specific session and is non-refundable after this date.** Instructions about how to pay are included on the **Statement of Commitment & Payment Form.** We are able to set up payment plans as needed. Please let us know how we can help.

Calendar of Events

Mandatory Pre-Trip Check-in

You will receive an email and a phone call from us a week or so before your trip. This will be an opportunity for you to ask any questions and give your instructor a list of the gear and clothing that you will be borrowing for your trip. Please have this list ready for your phone call. See **Packing List**.

Pre-Trip COVID-19 Policies

Prior to arrival for their trip, we are asking that students follow the guidelines set by the Washington State Health Department to limit their potential exposure to COVID-19. We are not enforcing strict isolation, but ask students to be extra careful before their trip.

On the day that students are to be picked up for their trip, NCI staff will administer a rapid COVID test before students get on our bus. Anyone who is being personally dropped off at the Learning Center will be administered a rapid COVID test upon their arrival.

We will be asking students to disclose any contact history that would put them in a high risk category for contacting or transmitting COVID-19.

We will also be conducting health checks when students arrive and will continue with general health checks each day of the trip.

Youth Leadership Adventures Course

During this 9-day course, you will learn how to camp and backpack or canoe (depending on which course you're placed on) while receiving hands-on training in outdoor leadership, communication skills, and cultural and natural history of the North Cascades wilderness. Some trips will participate in a stewardship project with the National Park or Forest Service. The stewardship project might include trail work, native plant restoration projects, campsite maintenance, and more.







General Program Information

Emergency Contact Information for Families

If there is an emergency and you need to reach a participant during their course, please call the following number and they will know how to best reach us. Students **will not** have phone or internet access during the majority of the program. There is no cell phone service at the Environmental Learning Center or in any of the remote campsites.

North Cascades Environmental Learning Center

Phone: (206) 526 - 2599 (ask for Youth Leadership Adventures) Open 9 am - 5 pm, 7 days a week

Please leave a message if you call after hours, and we will return your call as soon as possible. Provide the information below when you call to help get the information to the right staff member quickly:

- Name of the student you are trying to reach
- Program Name: Youth Leadership Adventures

If you have a non-emergency message you would like to send, please email us at: youth@ncascades.org

Health, Safety and Risk Management



Risks during Youth Leadership Adventures:

This program is conducted in the wilderness and therefore involves inherent risks that are ordinarily associated with moderate to vigorous physical activity in high altitude or wilderness terrain. Please see the **"Assumption of Risk and Agreement" section of the Participant Information & Release** form for specific details about risks and let us know if you have any questions. Our program has strict safety guidelines and policies to mitigate risks as much as possible. Our instructors are also certified Wilderness First Responders in case of an emergency.

Photo by Benjamin Drummond / iLCP

ncascades.org/youth | facebook.com/nciyla | @ncascades | youth@ncascades.org









Personal Responsibility:

While every effort is made by the instructors to exercise caution to prevent incidents, participants must assume full responsibility for their individual safety and are responsible for their own health and accident insurance. We ask that all students take the responsibility to keep themselves and their peers safe by following the rules and guidelines.

Physical and Emotional Health:

Please be as thorough as you can on your **Participant Information and Release** health form. We make every effort to accommodate your needs but can only do so once you have provided us with your information. If any medical information changes, please be sure to contact us with any updates. If you have any health concerns, let us know, and **please visit your doctor** <u>before</u> your trip.

Emergencies:

Each group has instructors with Wilderness First Responder medical training. Every course will have a radio in which the groups can contact the National Park Service to initiate an emergency response. This is also the way that North Cascades Institute staff can contact groups in case of an emergency at home. Our instructors have years of experience and are well trained in leading youth on wilderness camping trips.

Covid-19 Guidelines and Precautions:

Along with the pre-trip COVID-19 policies, there have been other adaptations made to the YLA program to help with safety precautions. Because YLA mostly takes place outdoors, risk of exposure to COVID-19 between participants is reduced. Here are some specific changes that will help further the reduction of that risk:

<u>Vaccination Requirements</u>: We are not requiring our students to be vaccinated, in following with local school guidelines. We will rapid test ALL students on the 1st and 3rd day of their trip.

<u>Transportation</u>: Everyone will receive a rapid COVID test before getting on the vehicle and fill out a health screening. Everyone on the vehicle will wear a mask and the windows will be open.

<u>Sleeping Arrangements:</u> All students will sleep in a 1-person tent the entirety of the trip.

Other changes include increases in hygiene practices with shared items and when cooking. There will also be efforts made at limiting or eliminating any time spent indoors.

Health screenings will be conducted daily for all individuals involved with these trips. YLA staff will be fully vaccinated prior to the start of this summer's trips and regardless of vaccination status, all staff and students will be required to follow our COVID-19 safety guidelines.



What happens if someone in the group exhibits symptoms of COVID-19:

Despite pre-trip testing and careful safety measures, it is impossible to guarantee that participants will not contract COVID-19 during their YLA trip. If a student exhibits a suspected case of COVID-19 during the trip, we will evacuate them and require a parent/guardian to pick them up from our office at the Environmental Learning Center. Remaining students within that students' group will be monitored for symptoms and assessed on a case by case basis.

The Wilderness Menu

Over the years, we have refined our menu to keep our students happy and well fed. During the trips, students learn how to cook on camp stoves and take turns cooking meals for the group with the help of an instructor. There's no need to bring any food with you as we provide three full meals a day plus many snacks. **Special dietary needs can be accommodated but we must know well in advance (include information on the Participant Information and Release form).**



Breakfast	Lunch	Dinner	Snacks	Beverages
Granola	Bagels & Cream Cheese	Pad Thai	Trail Mix	Gatorade
Oatmeal	Peanut Butter & Jelly	Curry	Cookies	Hot Cocoa
Breakfast Burritos	Cheese, Crackers &	Burritos	Fruit	Теа
	Salami	Domoda (Peanut Stew)	Beef Jerky	Cider
		Black Bean Chili		
		Pasta		

ncascades.org/youth | facebook.com/nciyla | @ncascades | youth@ncascades.org











General Course Itinerary

Day 1:

On the first day, participants will meet fellow trip members and instructors, go through trip orientation, pack gear, eat dinner at the Environmental Learning Center, and sleep at a campground in North Cascades National Park. Students will sleep in their own individual tent due to our covid safety guidelines.

Day 2:

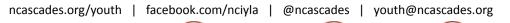
Depart for the wilderness with your group. Arrive at a campsite and learn camping skills.

Day 3-9:

Paddle/hike, explore, learn, volunteer, lead!

Day 9:

Arrive back at the North Cascades Environmental Learning Center to unpack and return borrowed gear, eat lunch, and attend a closing ceremony. Buses will depart at 1:15 pm. Please see **Shuttle Schedule** for drop off locations and times.











Packing for Youth Leadership Adventures





Packing Information

Below you will find a list of the gear and clothing that you will need for your course. We have a gear-lending library and are happy to loan you any equipment that you do not already have. **We ask that you bring what you have and we will provide the rest.** An instructor will call you one week before your trip to talk about what you need to borrow.

Medications

Please bring two sets of your medications, if applicable, so we can safely store a backup in case something happens to the first set. The first set of medications MUST be in the original containers with the medication and dosage written on the bottle. The second set should be stored in a waterproof bag or container with the medication and dosage information. North Cascades Institute instructors hold and administer all medications. Exceptions to this medical policy are asthma inhalers, epipens for severe allergies and/or diabetic medications--students carry the first set and their instructor will carry the backup.

Cell Phones

We encourage you to bring a cell phone to contact your family on your way home from the trip, but **we do not allow cell phones on the trip**. The cell phones will be collected by our staff and locked up safely for the entirety of your trip. There is no cell phone reception at the Environmental Learning Center or in the wilderness.

Digital Cameras

If you have an inexpensive digital camera, you may bring it on your trip. Make sure you pack extra memory cards and batteries. We do take along a group camera, and photos will be shared digitally after each trip.

Alcohol, tobacco, and illegal drugs

We have a zero-tolerance policy for alcohol, tobacco, and illegal drugs. Students who bring these items to North Cascades Institute will be sent home immediately.

Packing List

Must bring from home

Underwear: 4-5 pairs; 2 sports bras, if applicable
Swimsuit: shorts/trunks; quick-dry shorts & sports bra (no bikinis)
T-shirts: 2-3, ideally not cotton
Athletic shorts: 2-3 pairs, ideally not cotton
Toiletries: toothbrush and toothpaste (small). Option to bring personal sunscreen or SPF lip balm. Bring menstruation supplies if you might need them. Do not bring razors, deodorant, make-up, shampoo, etc.
Prescription Medication: if applicable; bring 2 sets
Cloth Mask: Bring at least 1, more are optional.

Available to loan from North Cascades Institute. Bring what you have, and we will provide the rest:

Sun shirt (long sleeve button up, can be cotton) Fleece jacket Hiking pants: 1 pair, nylon/synthetic Long underwear: top and bottom Socks: 3-4 pairs; wool or synthetic hiking socks Water/camp shoes: close-toed shoes (Crocs or Keens) or old pair of gym shoes **Raincoat / Rain pants** Warm gloves & Warm hat **Baseball cap** Hiking boots: leather, ankle high Sunglasses: with a strap or case Bandana: 2 Eating kit: cup and bowl (plastic or aluminum), fork and/or spoon, in a bag Water bottles: 2, 1 liter Small flashlight or headlamp Sleeping bag: 30 degrees Fahrenheit or below in a stuff sack; packable Sleeping pad Backpacking pack: 60-80 liters. Must fit you well. **Hiking Poles**

Optional items: Book: small, paperback Drawing/sketching materials Wristwatch Camera (we do carry a group camera)

ncascades.org/youth | facebook.com/nciyla | @ncascades | youth@ncascades.org







